

AC10-Series General-purpose AC Drive





Veichi (stock code: 688698) has always committed to electric drive and industrial control since it's foundation. As an all-round company engaged in R & D, manufacturing and sales on high-tech industrial automation products, Veichi has been identified with several honorary titles such as Jiangsu Provincial-level Enterprise Technology Center, Jiangsu Private-own Technical Enterprise, Specialized and Sophisticated Enterprises That Produce New and Unique Products, Jiangsu Engineering Research Center, Jiangsu New and High-tech Enterprise and Suzhou City-level Gazelle Company (High Growth Enterprise) and has obtained the highest level of enterprise credit. Through years of independent research and development, Veichi now has been authorized with patents totaling 148 by the end of December, 2022, and among them 36 are for invention. Having established R & D center and manufacturing bases in Suzhou, Shenzhen and Xi'an, added with the wholly-owned subsidiary in India, Veichi now are dealing with customers from several nations and regions and has the full capability to provide safe, competitive and trustworthy products and services to customers from the larger world.

Veichi provides various products including drives from 0.4kW to 5,600kW, servo systems from 50W to 200kW, motion controllers, PLC and HMI, which are applied in all sorts of fields like lifting, mining, rail traffic, machine tools, compressors, plastic equipment, photo-voltaic pumping, construction, robots/mechanical arms, printing and packaging, chemical fibers for textile use, metallurgy, municipal works, petrol work and chemical engineering.

20 service stations and 182 contracted distributors cover 31 provinces on China mainland and Hong Kong, Macao and Taiwan regions, which guarantees a massive and efficient network for sales and services for our customers.

Veichi will continue to abide by the operation philosophy, that is, guided by market demand and driven by technological innovation, enlarge and enhance its core business like drives, servo systems, control systems and SloTs. And Veichi will always be devoted to providing quality products and services for customers and further make contributions to the development of electric drive and industrial control.

2014 2005 Suzhou Veichi firststage project put into Business started in Shenzher construction • First generation of drive on the market 2013

2015

Suzhou Veichi first-stage

project put into operation

First generation of motion

control system on the market

 Advanced integrated product development mode (IPD) initiated

2017

 Veichi honored with New High-tech Enterprise

2021

- Veichi subsidiary corporation petablished
- Veichi honored with national Indian subsidiary established -level Specialized and Sophisticated Enterprise That Produces New and Unique Products

2023

- Suzhou Veichi second-stage project put into operation
- Suzhou Veichi third-stage project put into construction
- Veichi medical facility subsidiary established

2020

- A-share science and technology innovation board landing successfully
- Veichi honored with Jiangsu Province Specialized and Sophisticated Enterprise That Produces New and Unique Products
- Veichi honored with Jiangsu Province Engineering Technology Research Center of Medium& high Power Inverters and Servo motion Controllers

- 2022
- Xi'an R&D center established Veichi digital energy subsidiary corporation established
- Veichi honored with AAA certificate of integrating IT application with industrialization

2016

- Suzhou Veichi Electric Co., Ltd established
- First generation of servo system on the market

2018

 Veichi honored with secondary enterprise of standardized production safety among Jiangsu province

2019

Veichi restructured to a

Province Enterprise

Technology Center

company limited by shares

Veichi honored with Jiangsu

AC10 General-purpose AC Drive

AC10 series AC drive represent the newest technology from VEICHI's research, featuring their small size but high reliability and cost performance in the light of current market needs.

As a vector AC drive with book-like design, AC10 boasts easy installation, small volume, low temperature rise, high protection and favorable software performance among all of the other advantages.

With the advanced PLM R&D management system applied during the whole process, hardware, software, structure and testing process are all guaranteed since all the steps are three-dimensional, systematical and traceable. Every detail is meticulously developed thus our products are rigorous and refined.





Book-type design



Various installation methods



No derating while ambient temperature is up to 50°C



Hidden wires for easy routes



Isolated air ducts for both device heat dissipation and dust protection



Over voltage & over current suppression protection and wave-by-wave current limit protection



Convenient group network expansion

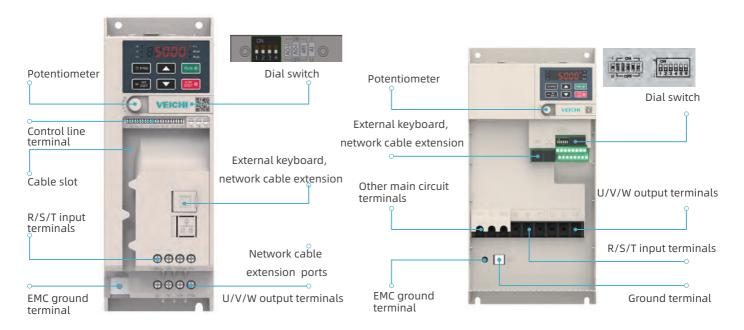


Smaller size for more functions

Structural Features

0.4kW-5.5kW interface

7.5kW-22kW power band interface introduction



Installation methods

Support penetration installation (wall installation, embedded installation); Adapt to various installation environments








Wiring terminals


The terminal layout of AC10 VFD is simple and beautiful, with a deep sense of craftsmanship.



Protective designs

High protection:completely independent air ducts and scientific layout inside to meet the requirements of heat dissipation of high-power consumption components and dust proof of sensitive components;

High temperature resistance: scientific design of air dusts to quicken heat dissipation and slower temperature rise enabling usage under ambient temperature 50 °C without capacity reduction.





Control terminal wiring specifications

Rational parameters	Power range	Strip length (mm)	Wire gauge (AWG)	Screw
Specification	0.4kW~5.5kW	4-5	20~14	M2
Specification	7.5kW~22kW	6-7	26~14	M3

Main circuit terminal wiring specifications

Power range: 0.4kW ~ 5.5kW

	AC10 power level	Wire diameter (mm)	Wire cross- sectional area (mm)	Strip length (mm)
Main circuit	0.4kW-2.2kW	0.25-2.5	0.05-5.2	7-8
terminal	4kW-5.5kW	0.5-2.5	0.2-5.2	6-8
Wire stripping diagram		L	Φ (S

Power range: 7.5kW~22kW

Model	Main circuit terminal screw specifications (mm)	Recommended fixed torque (N·m)	Recommended copper core cable specifications mm² (AWG)
AC10-T3-7R5G-B	M4	1.2 ~ 1.5	6mm²(9)
AC10-T3-011G-B	M4	1.2 ~ 1.5	10mm²(7)
AC10-T3-015G-B	M5	2~3	10mm²(7)
AC10-T3-018G-B	M5	2~3	16mm²(5)
AC10-T3-022G-B	M5	2~3	16mm²(5)

Keyboard operation

Keyboard operations of AC300/AC310 are still adopted here for quick start.

Extended keyboards are applicable too to AC310-series products.



All-in-one keyboard



One-line display external keyboard (Single keypad opening size: 60*36mm)



Dual-line display external keyboard (Opening size: 119*70mm)

Performance Characteristics

Over-voltage Suppression

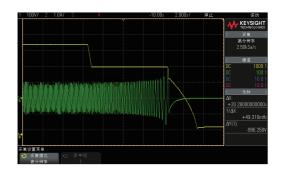
When the bus voltage reaches or exceeds the bus overvoltage suppression point during the running ,it will automatically adjust the operating frequency to suppress the bus voltage rise, thus ensuring that the AC drive does not cause over-voltage protection.



Under-voltage suppression

When the AC drive suddenly loses power during running, it will automatically adjust the operating frequency after the bus voltage drops to the under-voltage suppression point, thus ensuring that the drive will not report under-voltage faults due to the low bus voltage in a short time.

When the power supply is restored within the valid period of undervoltage suppression, this drive can continue to operate normally .



Comprehensive fault protection

The AC10 fault protection is more comprehensive and detailed, and it can find the problem more quickly and accurately in the event of an error.

•	•	•	•	•	•
System fault	Drive overload	Non-zero sum of three phrases	Parameter copy fault	Brake unit fault	Parameter setting fault
Over current	CBC ontinuous occurs	Excessive U/V/W phase zero drift	Three phase output phase loss	Self-tuning fault	CPU timeout
Over voltage	Rectifier module overheat	Short circuit to ground	U/V/W phase output phase loss	Load protection	Parameter storage fault
Under voltage	Module overheat	Fan short circuit	Input phase loss	Excessive speed deviation	Communication fault
Motor overload	Terminlal start-up protection	PID feedback disconnection	External fault	Stall protection	

Excellent control performance

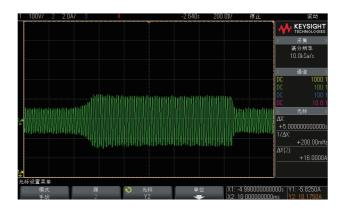
The AC 10 is a high-performance AC drive that supports PG-free vector control in addition to the universal V/F control mode. It has excellent control performance and can adapt to more complex operating conditions.

Motor type	Asynchronous motors, synchronous motors
Motor control method	No PG V/F control, no PG vector control
Modulation method	Optimized space vector PWM modulation
Speed control range	No PG vector control, rated load 1:100
Steady-state speed accuracy	No PG vector control:≤2% Rated synchronous speed
Starting torque	No PG vector control : 150% rated torque at 0.5Hz
Torque response	No PG vector control : < 20ms
Frequency accuracy	Digital setting: Max. frequency×±0.1%; Analog setting: Max. frequency×±0.2%
Frequency resolution	Digital setting 0.01Hz; Analog setting:Max.frequency×0.05%

Over-current suppression

The overcurrent suppression function is to real-time monitor and automatically limit the load current during operation, it does not exceed the overcurrent suppression point, thus to prevent the fault trip caused by excessive current.

This function is especially used for some loads with large inertia or severe changes. The setting is only valid under V/F control, and the overcurrent suppression function under the vector control is always valid.



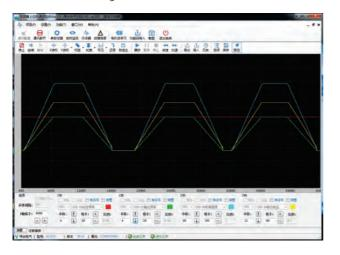
Wave-by-Wave current limit

The wave-by-wave current limit could limit the rise of current to a certain extent through the hardware protection, so that the current does not exceed the protection value of the AC drive to avoid any stopping due to over current fault.



Virtual oscilloscope

The AC10 has virtual oscilloscope software that can monitor four parameters at the same time. Users can monitor the operating parameters in real time on the computer through the virtual oscilloscope, which makes monitoring, debugging and troubleshooting more flexible.



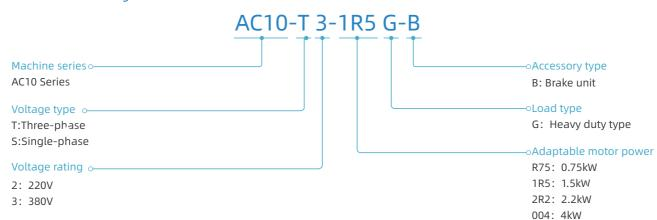
Firmware field upgrade

VEICHI firmware upgrade software provides great convenience for the filter upgrade of AC10 firmware.



Model Description

AC10 model naming rules

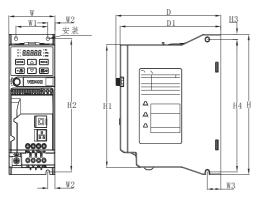


Rated Output Current

Voltage	220V	380V		
Power (KW)	Rated outpu	t current(A)		
0.4	2.5	_		
0.75	4	3		
1.5	7	4		
2.2	10	5		
4	_	9.5		
5.5	_	13		
7.5	_	17		
11	_	25		
15	_	32		
18.5	_	38		
22	_	45		

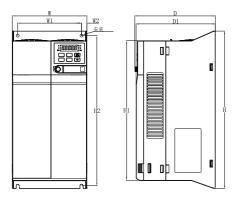
Installation Size

0.4kW-5.5kW Installation Size Chart



Duite mandal	Dimension(mm)					Mounting dimensions (mm)						Mounting						
Drive model	W	Н	Н1	D	D1	W1	W2	Н2	W3	НЗ	Н4	aperture						
AC10-T/S2-R40G-B	6.5	177	155	1.40	1.40	4.5	10	160	10		167	2 144						
AC10-T/S2-R75G-B	65	65	65	177	155	148	142	45	10	168	19	6.5	167	3-M4				
AC10-T/S2-1R5G-B	75	202	180	163	157	55	10	193	19	6.5	192	3-M4						
AC10-T/S2-2R2G-B	/5	/5	75	75	75	/)	/)	202	100	103	137	33	10	193	19	0.5	192	3-144
AC10-T3-R75G-B																		
AC10-T3-1R5G-B	65	65	65	65	65	65	177	155	148	142	45	10	168	19	6.5	167	3-M4	
AC10-T3-2R2G-B																		
AC10-T3-004G-B	75	202	180	163	157	55	10	193	19	6.5	192	3-M4						
AC10-T3-5R5G-B	, ,	202	100	103	137	رر	10	1 23	17	0.5	122	5 1414						

7.5kW-22kW Installation Size Chart



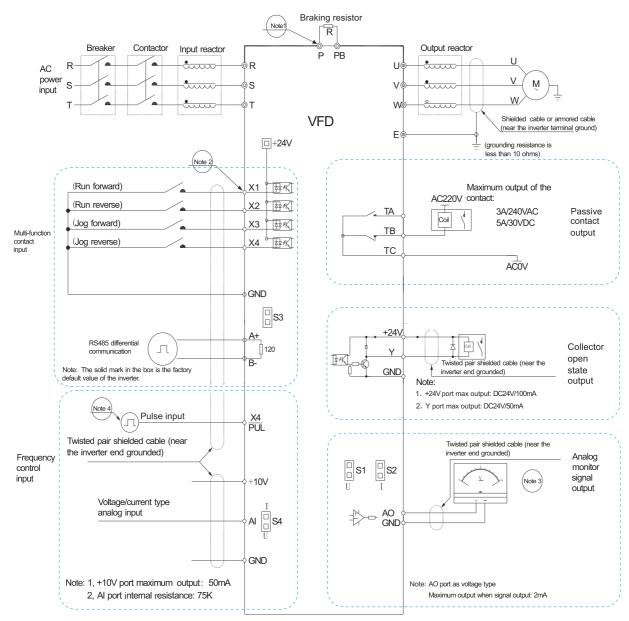
Drive model	Dimension(mm)					Mounting dimensions (mm)					Mounting		
Drive modet	W	Н	Н1	D	D1	W1	W2	H2	W3	НЗ	Н4	aperture	
AC10-T3-7R5G-B	120	220	286	161	150	105	17 5	202				M5	
AC10-T3-011G-B	130 3	320	280	101	158	105	12.5	302	-	_	_	CIVI	
AC10-T3-015G-B													
AC10-T3-018G-B	170	342.5	303.5	183	180	145	12.5	326.5	-	-	-	M5	
AC10-T3-022G-B													

Control Terminal Parameters

	Туре	Terminal symbol	Maximum input/output capacity				
		+10V-GND	DC10V, 50mA				
	Powerterminals	+24V -GND(0.4kW-5.5kW power range) +24V -COM(7.5kW- 22kW power range)	DC24V, 100mA				
	Analog input	AI-GND	1. DC0V~10V 2. 0mA~20mA				
	Analog output	X1~X4-GND(0.4kW-5.5kW power range) X1~X4-COM(7.5kW- 22kW power range)	1.High level: 10~30V 2.Low Level: 0~5V 3.X4 (PUL): 100KHz				
Control line terminals		AO-GND	1.DC 0V~10V 2.DC 0mA~20mA				
	Digital output	Y-GND (0.75kW-5.5kW) Y-COM (7.5kW-22kW)	Open collector output 1.DC 0V~30V 2.DC 0mA~50mA				
	Relay normally open terminals	TA-TC	Contact drive capability 1.240VAC , 3A				
	Relay normally closed terminal	TB-TC	2.30VDC , 5A				
	RS485 communication	A+	RS485 communication interface Select by dipswitch whether to				
	terminal	B-	connect terminal resistor				



Terminal Wiring



Scale: Symbol @ represents the main curcuit terminal Symbol orepresents control curcuit terminal

Applications



Fans & Pumps



Automated production line



Woodworking machinery



Smart logistics



Food packaging line



VEICHI

Suzhou Veichi Electric Co., Ltd

No.1000 Songjia Road, Guoxiang street, Wuzhong Economic and Technological Development Zone, Suzhou

Tel: +86-512-6617 1988 Fax: +86-512-6617 3610 Facebook: https://www.facebook.com/veichigroup

Whatsapp: +86- 138 2881 8903 Https://www.veichi.org/



Official Website *Version:2023 V1.2 Veichi Electric Co., Ltd all rights reserved, subject to change without notice.